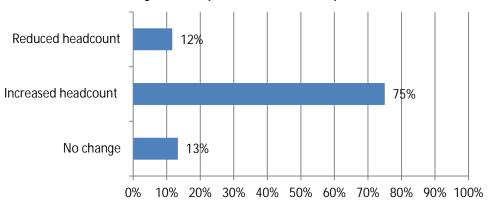


2022 Workforce Survey Results

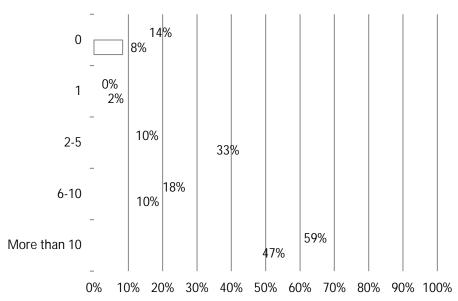
Over \$500 Million

Total responses: 60, but number varies by question.

1. By what percentage has your firm's headcount changed in the past 12 months? Responses: 60

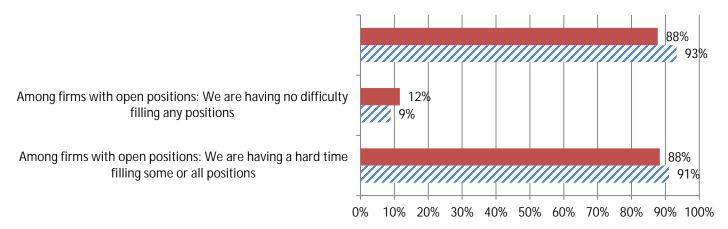


2. How many unfilled hourly craft or salaried positions did you have on June 30, 2022? Responses: 60 Salaried; 59 Craft



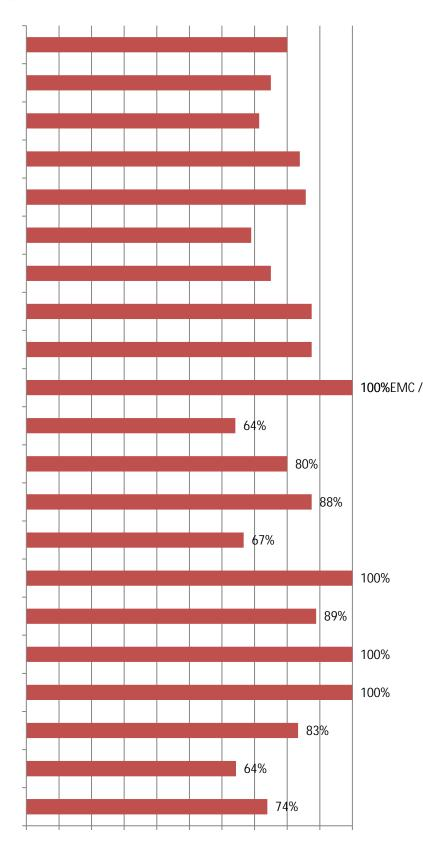
■ Craft Salaried

3. How would you describe your current situation in filling hourly craft or salaried positions? Responses: 60 Salaried; 49 Craft

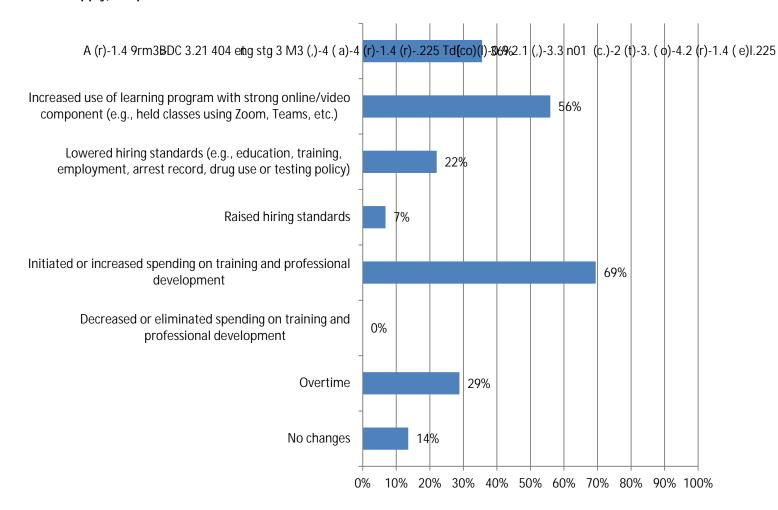


4. If your firm is having trouble filling <u>salaried</u> positions, please indicate all the position types you are having trouble filling (Mark all that apply): 60

5. If your firm is having trouble filling <u>hourly craft</u> positions, please indicate all the position types you are having trouble filling (Mark all that apply). Responses: 49



8. Has your firm made changes in hiring, training or scheduling in the past 12 months? (Mark all that apply) Responses: 59



9. Has your firm adjusted pay and/or benefits for hourly.craft or salaried personnel in the past 12 months? (Mark all that apply) Responses 59

10. What impacts on project completion times, if any, is your firm experiencing? (Mark all that apply) Responses: 60
11. How have rising material cosponities: ted your firm's projects, if at all? y(.8 (I)]7 (k)-2.38 anyl(r)-74.86t 8pply)

12. What impact, if any, are yo	ou experiencing with respect to	o upcoming or expected pro	iects? (Mark alpact?

14. How many total employees did your firm employ at all of its locations as of June 30, 2022? Responses: 60
15. Estimate the total dollar amount of work your firm performed during the past 12 months. Responses: 60

17. When you self-perform construction work, do you operate as a union contractor or an open-shop contractor? Responses: 59

