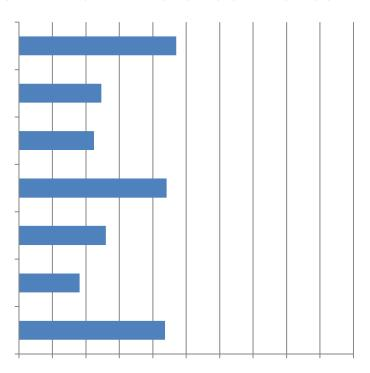
## **2020 Workforce Survey Results!**

## Milli Re 1

Total responses: 443, but number varies by question. !



ď

&

& !

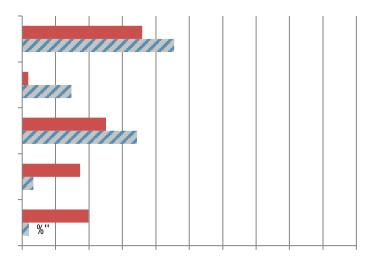
&

ļ

ļ

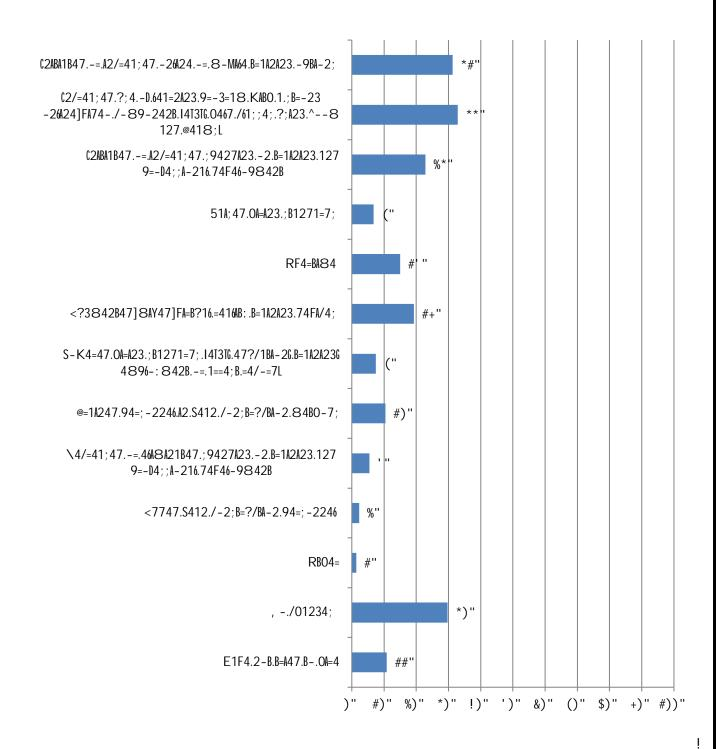
ļ

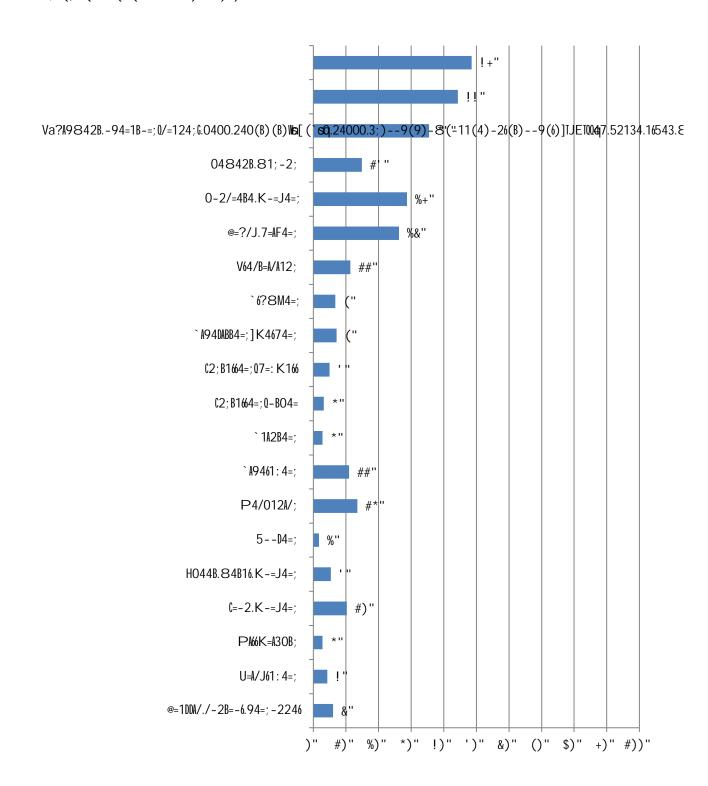
ļ



& Q"&#()&\*\$+,&-., /&(2212&\$,&43,1()12&+)1&\$-&5'1&-\$77\$%.46&5\$&8,\$M.21&%\$,<1,)&.4&5'1 $\emptyset$ ()5&L&/\$45')9&:; (,<&(77&5'(5&687\*=&>1)8\$4)1)?&@CR&

 $R''\&\#()\&^*\$+,\&^-,/\&/(21\&^3'(461)\&.4\&^1.,.46P\&5,(.4.46\&\$,\&)3'12+7.46\&.4\&5'1\&7()5\&L\&/\$45')9\&; (,<\&(77\&5'(5\&\&(887*=!>1)8\$4)1)?\&@@!\&$ 





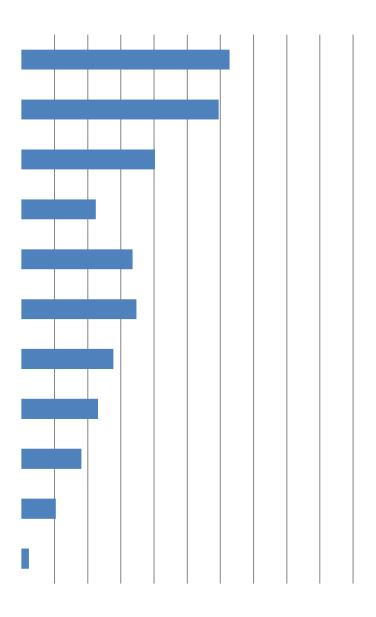
 $! ! "\&\# ()\&^*\$+,\&^-,/\&(2I+)512\&8 (*\&(42U\$,\&H141-.5)\&-\$,\&'\underline{\$+,7*\&3,(-5}\&\$,\&) (7(,.12!81,)\$4417\&.4\&5' 1\&7()5\&L\&/\$45')9 \\ \& (,<\&(77\&5'(5\&(887^*=\&>1)8\$4)1)?\&@CA\&\&\&$ 

& ! A"&V' (5&513' 4\$7\$6.1)&:' (,2%(,1&\$,&)\$-5%(,1=&' (M1&\*\$+&1 / 87\$\*12&,131457\*&5\$&' 178&(771M.(51&(4\*&7(H\$,&)'\$,5(61)&\*\$+,&-.,/&' ()&1W81,.143129&:; (,<&(71&\*,0)\*(5&(887\*=&>1)8\$&4)1)?&@! R&

&

 $! \ G"\&S-\&K\$46,1))\&5(<1)\&-+,5' \ 1,\&(35.\$4\&5\&(22,1))\&5' \ 1\&13\$4\$/.3\&-(77\$+5\&-,\$/\&5' \ 1\&3\$,\$4(M.,+)P\&\%' .3' \&\$-\&5' \ 1)1\&/1()+,1)\&\%\$+72\&H1\&' \ 178-+7\&5\&^*\$+,\&H+).41))9\&:; \ (,<\&(77\&5' \ (5\&(887*=\&>1)8\$4)1)?\&@CA\&$ 

å



```
! L \&V' 14\&2 \&^* \$ + \&1 W8135\&^* \$ + ,\&-., /0) \&M\$7 + /1\&\$ - \&H + ).41)) \&\%.77\&, 15 + ,4\&5 \&.5) \&4\$ , / (7\&71M17\&, 17(5.M1&5 \$\&\$ 41\&^* 1 (,\&1 (,7.1,9\&51)) 8\$ 4) 1)? \&@CI \&\&
```

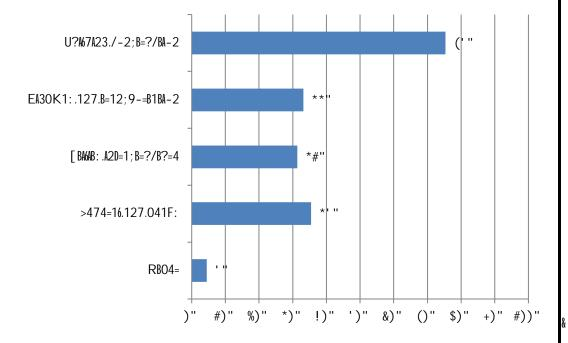
&

∦ ! O"& & &

& ! | "& &

 $A0"\&Y71()1\&42.3(51\&\%'.3'\&\$-\&5'1\&-\$77\$\%.46\&5^*81)\&\$-\&3\$4)5, +35.\$4\&8, \$1135)\&^*\$+,\&-.,/\&81,-\$,/)\&; \ (,<\&(77\&5'(5\&(887^*=\&>1)8\$4)1)?\&@@C\&$ 

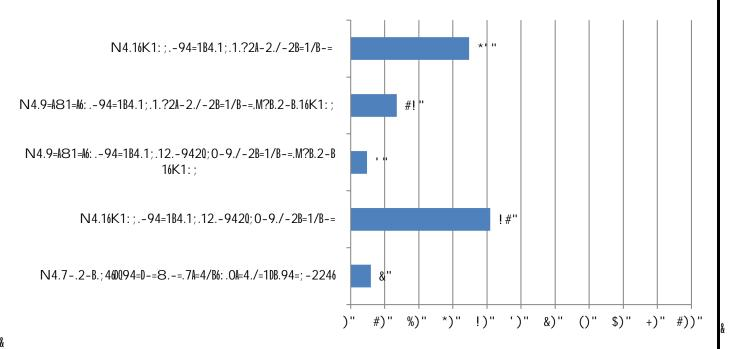




& & & &

A! "% $\vee$ ' 14%\*\$+%)17-781,-\$,  $\wedge$  %3\$4)5,+35.\$4%\$,<P%2\$%\*\$+%\$81,(51%()%(%+4.\$4%3\$45,(35\$,%\$,%(4%\$814Z)'\$8%3\$45,(35\$,9%>1)8\$4)1)?%@CQ!





& & & & & & & & & & & & & & & & & & &
&
&